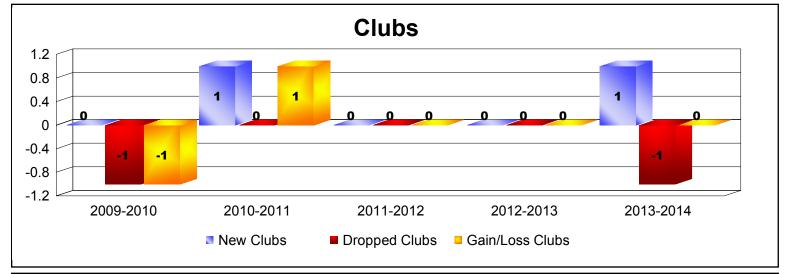
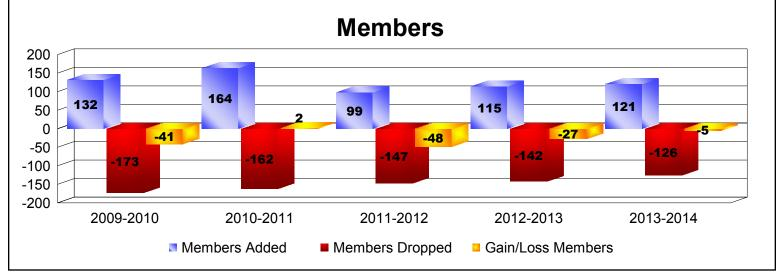
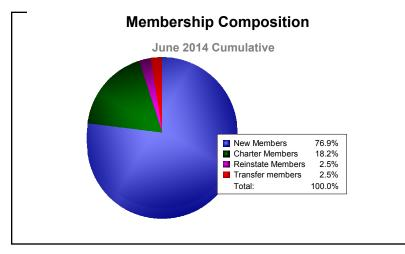
District 1 F

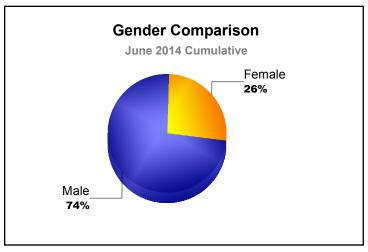
As of June 2014 Cumulative

Year	New Clubs	Dropped Clubs	Gain/ Loss Clubs	New Members	Charter Members	Reinstate Members	Transfer Members	Total Member Added	Total Members Dropped	Gain/ Loss Members
2009-2010	0	-1	-1	126	0	4	2	132	-173	-41
2010-2011	1	0	1	127	20	16	1	164	-162	2
2011-2012	0	0	0	86	0	6	7	99	-147	-48
2012-2013	0	0	0	106	1	4	4	115	-142	-27
2013-2014	1	-1	0	93	22	3	3	121	-126	-5
Average	0	0	0	108	9	7	3	126	-150	-24









MBR0065 Page 1 of 1 9/2/2014 12:28:10PM